

MOBILE DIESEL GENERATOR SET

MODEL

HRJW-325 T4F











60Hz MOBILE/PRIME/STANDBY POWER

260kW/60Hz/Mobile/1800RPM



VOLTAGE VAC	120/240V	120	120/208V		139/240 V		277/480V		347/600V**	
RATING	Prime Standb	y Prime	Standby	Prime	Standby	Prime	Standby	Prime	Standby	
PHASE	1		3		3		3		3	
PF	1.0		0.8		0.8	(0.8		0.8	
HZ	60		60 60			60		60		
KW	185	260	286	260	286	260	286	260	286	
KVA	185	325	357.5	325	357.5	325	357.5	325	357.5	
AMPS	770	902	992	783	861	391	430	312	344	
SKVA@30% VOLTAGE DIP	578	1	1050 1050 1		050	N/A				

Description

HIPOWER mobile generators are an efficient, reliable and versatile source of mobile electrical power. Designed to operate in the most extreme working conditions. All HIPOWER Mobile Generators combine an innovative design and the use of high quality materials that provide the user with the most dependable power that you can rely on for non-stop power with easy to operate controls.

Powered by a radiator-cooled, industrial JOHN DEERE Diesel engine, which meets current Environmental Protection Agency (EPA) TIER 4 Final non-road exhaust emission regulations, driving a single bearing, four-pole, three-phase alternator, with IP23 protection. The Prime Power kVA rating for generator set is given with a 105 °C alternator winding temperature rise.

HIPOWER® Features and Benefits

JOHN DEERE Diesel Engine: Long-life, heavy-duty, 4-cycle, direct injection engine for economy of operation and maximum reliability and durability. Capable of full rated load acceptance in one step.

Cooling: Radiator with belt driven pusher fan.

Air Filter: Heavy-duty replaceable element air-cleaner.

Alternator: Single bearing, rotating field, self-excited, self-ventilated, 12-wire reconnectable, 60Hz brushless alternator with permanent magnetic generator (EBS), with Class F insulation. Automatic voltage regulator (AVR) providing close voltage regulation and skVA starting capability for electric motor loads.

Certification: ISO 8528-5.

HIPOWER® Features and Benefits

Fuel Tank: Environmentally friendly steel base welded sub-base fuel tank with internal filling system and 110% containment capability for any diesel fuel, coolant or engine oil spills. Easy access for maintenance activities.

Enclosure: Fully sound attenuated enclosure, fabricated in 11-gauge steel, powder coated with finish that exceeds 1000-hr salt spray test, curved edges, minimum outside fasteners and single point lift. Ample layer of durable Rockwool sound insulating material placed all around the inside of the container, doors and ducting with metal retaining frames. It can be cleaned with high-pressure water and is oil and fire resistant. Vertical air discharge for quiet operation. Wide steel lockable access doors with rubber seals, easy access for maintenance and service activities, lift off stainless steel hinges, corrosion resistant hardware and fasteners.

Exhaust: Low noise, steel residential-type exhaust silencer with rain cap.

Fuel Filtration: Standard and secondary water separator with visible level on fuel filters

Voltage Selector Switch: Three-position, manual voltage selector switch. Lockable in three positions for switching set between 120/240V single phase and 120/208 and 277/480V 3-phase.

Controls: Digital control panel with manual and automatic start and stop features. Many programmable automatic functions for local and remote controls with LED lights, tamper proof engine hour recorder. Load Connections: Covered distribution panel for easy access to cable power outlets, receptacles, lugs and Camloks.

Codes and Standards Compliances used where applicable









APPLICATION DATA

ENGINE SPECIFICATION	
Manufacturer	JOHN DEERE
Model	6090HFG06
EPA certified	Tier 4 FINAL
Crankshaft speed	1,800 rpm
Туре	Diesel, 4-stroke
Injection	Direct
Aspiration	Turbocharged
Number of Cylinders	4
Cylinder arrangement	In-line In-line
Displacement CID (liters)	549 (9.0)
Bore and Stroke ins (mm)	4.7 x 5.4 (118.4 x 13)
Nominal power	373 HP
Cooling	Liquid
Governor	Electronic
Governor Regulation Class	ISO 8528 Part 1 Class G3
Frequency Regulation	Isochronous
Starting motor & alternator	24 volt
Compression ratio	16.0:1
Air cleaner type	Heavy duty - single cartridge
Exhaust gas flow cu. ft./minute (cu.m. /minute)	1448 (41)
Max. Exhaust temp at full load degrees °F (°C)	831 (444)
Max. permissible back pressure - ins H2O (kPA)	116 (29)
COOLING SYSTEM	
Engine cooling air flow - cu. ft./min (cu. m/min)	TBD
Alternator cooling flow - cu. ft./min (cu. m/min)	2100 (59)
Total cooling air flow (engine + alternator + combustion) - cu. ft./min (cu. m/min)	TBD
Total cooling capacity - US gallons (liters)	TBD
Max. Operating Temperature °F (°C)	122 (50)
LUBRICATION SYSTEM	
Oil pan capacity - US gallons (liters)	9.60 (36.1)
Oil pan capacity with filter - US gallons (liters)	10.2 (38.4)
Ol cooler	Liquid
Recommended lubricating oil grade	SAE 10W-40 conventional DH4 (refer to owners manual)
Oil consumption at full load	< 0.1% of fuel consumption
Oil pressure – psi (kPA)	46 (320)
ENGINE ELECTRICAL SYSTEM	
Starting motor voltage	24 volt
Cold Cranking Amps - minimum	650 Amp X 2
Battery charging Alternantor	65 Amp
	OJ AITID







APPLICATION DATA

FUEL SYSTEM						
Recommended fuel	# 2 - ULSD					
Fuel supply line, min. ID mm(in.)	•					
Fuel return line,min. ID, mm (in.)	-					
Max. lift, fuel pump, type, m (ft)	TBD					
Fuel filter	Secondary 8 Microns @ 98% Efficiency					
FUEL and DEF COMPSUMTION	FUEL (Prime Power Rating) DEF (% of fuel consumption)					
100% load – US gallons/hour (L/hr)	18.6 (70.4) 2.8 %					
75% load - US gallons/hour (L/hr)	13.6 (51.6) TBA					
50% load - US gallons/hour (L/hr)	9.3 (35.2) TBA					
25% load - US gallons/hour (L/hr)	5.6 (21.1) TBA					
ALTERNATOR SPECIFICATION						
Manufacturer	STAMFORD					
Model	S4L1S-E4 with PMG					
Voltages	120/208v.; 277/480v.; 120/240V					
Alternator Type	Four pole, rotating field					
Excitation System	Brushless. PMG-excited					
Power factor	0.8 / 1.0					
Number of leads	12 leads, reconnectable					
Stator Pitch	2/3					
Insulation	Class H					
Windings – Temperature Rise	Class F (105/40° C)					
Enclosure (IEC-34-S)	IP23					
Bearing	Single, sealed					
Coupling	Flexible disc					
Amortisseur windings	Full					
Voltage regulation – no load to full load with MX341 AVR	± 1%					
TIF	<50					
Radio Frequency Emissions compliance	Meets requirements of most industrial and commercial applications					
Line harmonics	5% maximum					
STANDARD ACCESSORIES						
Air Filter Restriction Indicator	Buck Transformer for Auxiliary 120VAC Outlets					
Leakage Detection Sensor	Coolant heater					
Battery Switch	Shunt Trip on MLCB					
Crankcase Ventilation Filter	3 Position Voltage Selector Switch					
Oil/Coolant Drain Extention	PMG Excitation on Alternator					
Distribution Panel 800A	Leakage Detector Sensor					
MLCB Auxiliary Contacts	Leak Proof Tray					

• Extended Maintenance Interval up to 500 Hrs.

•Distribution power panel *See image RH back-page NEMA 3R/IP67 0.09" aluminum panel, black powder coated, weather proof rated; individual Square-D QOU branch breakers; 2 x 20A 125V
NEMA5-20 GFCI duplex receptacles: 3 x 50A 125/250V CS6369 twist-lock receptacles & Lexan covers: 2 x15A 125V NEMA 5-15P Shore line con-

NEMA5-20 GFCI duplex receptacles; 3 x 50A 125/250V CS6369 twist-lock receptacles & Lexan covers; 2 x15A 125V NEMA 5-15P Shore line connector; 2 sets 400A single pin Camlocks rated 400A with snap covers; color coded Camlocks 3 - 5W black, red blue, white & green; pad lockable 1/4 turn door access with cable trap; auxiliary bus bars with mechanical lugs; 1 single barrel lug per phase; mechanical lugs up to 2 x 600MCM cable

OPTIONAL ACCESSORIES	
Battery Blanket	Low cooland level Sensor
Hydronic heater (5 kw)	Engineered Options available upon request
• 3-Way Fuel valve	Control Panel Heater
• 6 Amp - 10 Amp battery charger, 12/24V, UL Listed	Oil Pan Heater Low Coolant Level Sensor












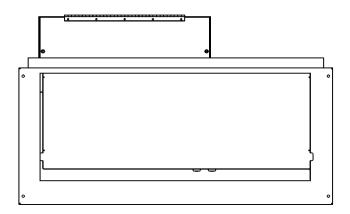
CONTROL SYSTEMS STANDARD FEATURES - Generator Digital Control Panel

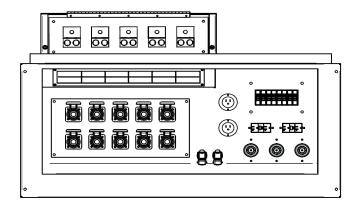
HIPOWER® COMAP IntelliGen NT Control Panel: The IntelliGen NT digital control panel is back-lit with icon LCD text display, and is PC configurable. IInteliGen NT is a comprehensive controller for both single and multiple gen-sets operating in standby or parallel modes. Compact construction is optimized for these purposes and various modifications allow customers to select the optimum type for a particular application. A built-in synchronizer and digital isochronous load sharer allow a total integrated solution for gensets in standby, island parallel or mains parallel. Native cooperation of up to 32 gen-sets is a standard feature. InteliGen NT supports many standard ECU types and is specially designed to easily integrate new ones.

Engine alarms included: High coolant temperature, low oil pressure, low coolant level, unexpected shutdown, low fuel level, stop failure, low battery voltage, battery charging alternator failure, over-speed, under-speed, start failure and emergency stop. Support of engines with ECU (J1939, Modbus and other proprietary interfaces); alarm codes displayed in text form.



Alternator alarms included: Overload, unbalanced voltage, over voltage, under voltage, over frequency, under frequency, short circuit, reverse power, and incorrect phase sequence.







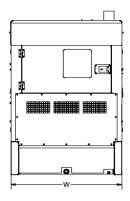


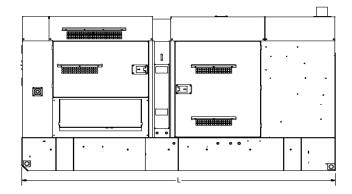


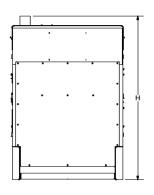


DIMENSIONS, WEIGHTS & SOUND LEVELS

ENCLOSED SET

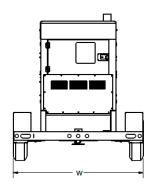


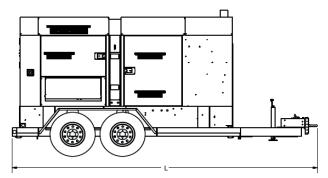


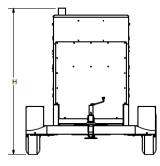


	Fuel Tank Data (base option)		Generator Data *					
CONFIGURATION	Run Time Hours	Capacity (Gals)	L = Length	W = Width	H = Height	Weight lbs	dBA	
Enclosed Set	22	449	161.4"	63.4"	99"	14400	74	

ENCLOSED SET WITH TRAILER







	Fuel Tank Data (base option)		Generator Data *					
CONFIGURATION	Run Time Hours	Capacity (Gals)	L = Length	W = Width	H = Height	Weight lbs	dBA	
Enclosed Set with Trailer	22	449	240"	102"	123"	16640	74	

^{*} All measurements are approximate and for estimation purposes only. Weights are without fuel tank. Sound levels measured at 23ft (7m) and does not account for ambient site conditions.

REV3_2021





